

SOLVETO CREATE SNOW BUDDIES



SNOW BUDDY

NOMINAN BODY WITH BUTTONG I ON WHETE



DIRECTIO



Students solve a word problem to receive a piece of a snowman. Each word problem shows what piece they are earning. They must solve the problem correctly to earn that piece. Students solve all six word problems.

Students assemble their





There are three different sets of word problems. There is also an editable set so that you can create n word problems.

AMY OLIVIA



Print all of the snowman pieces ahead of time. These can on white paper. If the pieces are printed on white paper, s The teacher can keep all of the pieces at his/her table as sho a problem they bring it to the teacher. The teacher checks t a piece (if it is solved correctly). Another option would b folders. Students take out a piece once they have s

to the outside of the envelope. Put the word problem inside of the folder. Put the folders around the room. Students work in groups and visit each task folder. Once they get to a folder students AMY CHIMA take out the word problem to solve




Students can solve their work on the recording sheet.

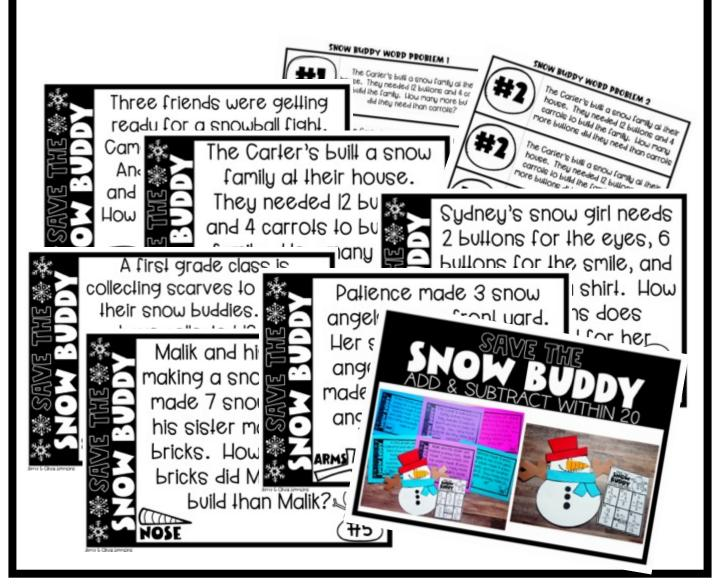


There are large and small word problems.

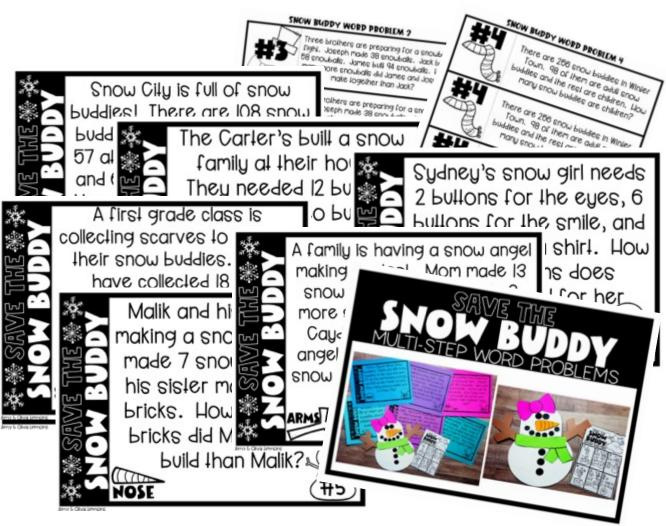
TASK COVERS



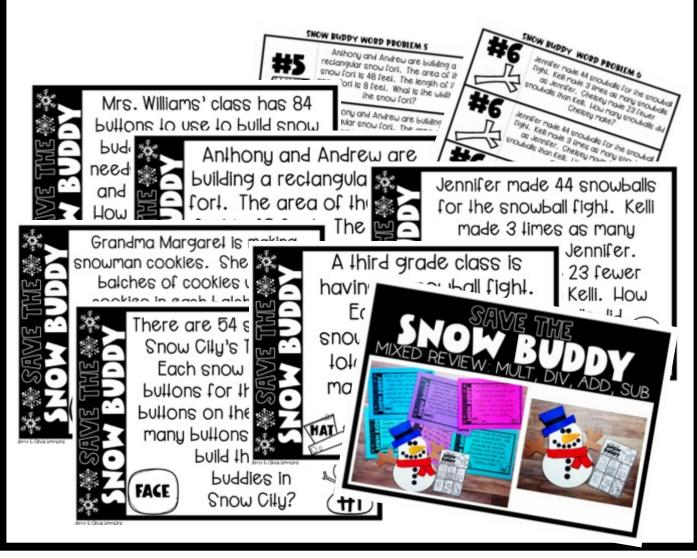
ADDITION AND SUBTRACTION WITHIN 20



2 & 3 DIGIT ADDITION AND SUBTRACTION WITH REGROUPING, MULTI-STEP



MIXED REVIEW: MULT, DIV, ADD, SUB



type your own word problems answer choices in ppt



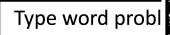
Type word problem her

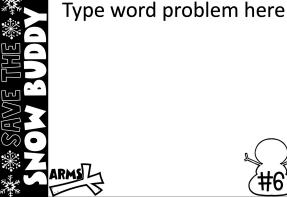
Type word problem here



Type word problem

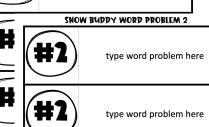
Type word problem here





type word problem here

type word problem here



ılem here

lem here

olem here

Amy & Olivia Lemo



Amy & Olivia Lemons